

# 1206 Package SMD LED 1.1mm Height

# **VS 56F8**

#### **Description**

The major breakthrough in VS 56F8 is Yellow color emitted, package in dimension L x W x H, 3.2 \* 1.5 \* 1.1mm. The dice used in this series is AlGalnP material rather than the conventional GaP and GaAsP/GaP. The advantages of AlGalnP are low power consumption and obtaining high luminous intensity under low current driving condition. The wavelengths and luminous Intensities of this series are grouped under 20mA for uniformity. These LED are suitable for multiple usages in series connection applications.



### **Applications**

- Industrial control systems signal indicator
- Automotive features
- Front panel indicator
- Status indication





#### **Electronic Optical Characteristics (at 20mA):**

Part Number	Emitted Color	λ ( <b>nm)</b>		Lens	lv(mcd)		View	VF(V)	
	Emitted Color	λd	λр	Color	Min.	Тур.	Angle	Тур.	Max.
VS 56F8	Yellow	589	591	Clear	36	60	130	2.0	2.4

#### Absolute Maximum Ratings (at Ta=25 $^{\circ}$ C)

P <sub>D</sub> (mW)	IFP(mA)	IF(mA)	Iron Solder (℃)	IR(uA)@V <sub>R=</sub> 5V	Topr(℃)	Tstg(℃)
60	100*	25	350 ± 5 for 3 sec.	10	-40~+85	-40~+100

Note: Please take note the Absolute Maximum Rating values. Any operation beyond the specify ratings in this table will result degradation of LED life-span and may cause LED to fail.

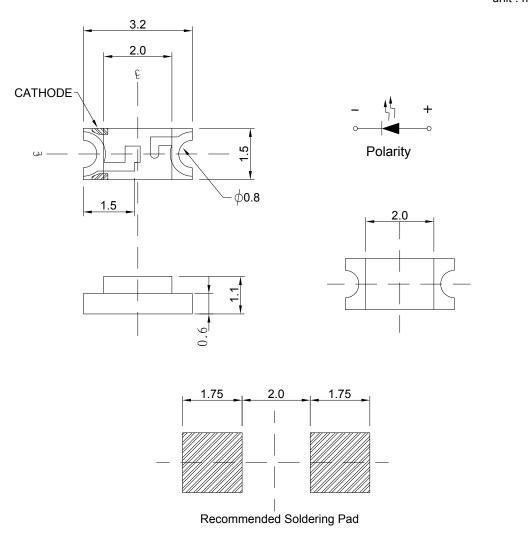
\*IFP: Peak Forward Current under 1/10 duty, 1KHz condition

Version:3.0 Spec: VS 56F8 Page 1 of 5



## **Package Dimension:**

unit: mm



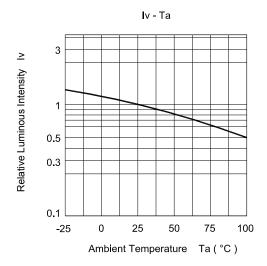
#### Notes:

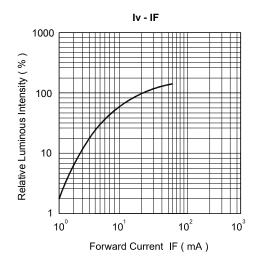
- 1. All dimensions are millimeters.
- 2. Tolerance is  $\pm$  0.2mm unless otherwise specified.
- 3. Specifications are subject to change without notice.

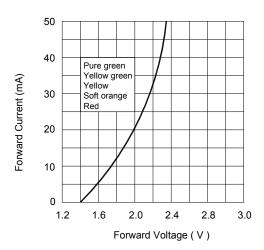
Version:3.0 Spec: VS 56F8 Page 2 of 5

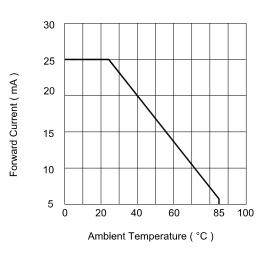


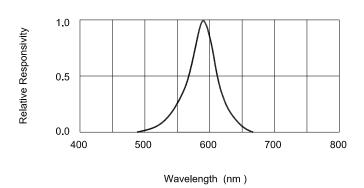
## **Optical Characteristics Curves**







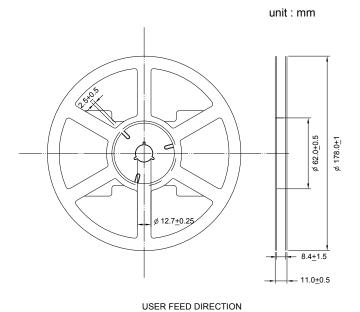




Version:3.0 Spec: VS 56F8 Page 3 of 5



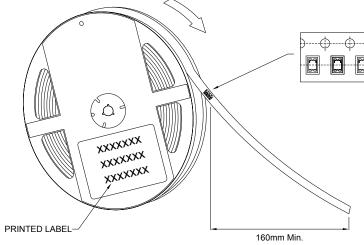
#### **Reel Dimension:**



Note:

Available in 8mm carrier tape on 178mm diameter reels. (3,000 pieces)



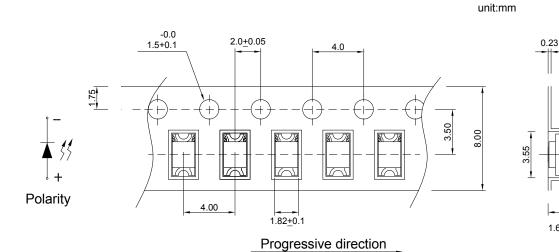


Note:

A spacing of approximately 160mm between the front edge of tape

Polarity

# **Tape Dimension:**



Version:3.0

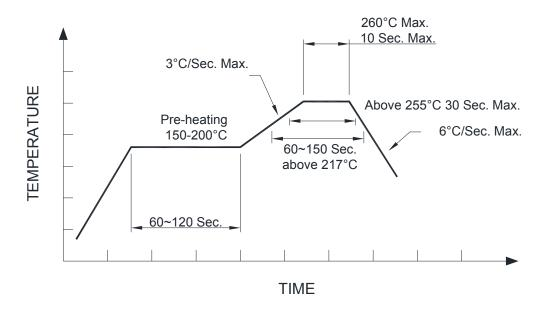
Spec: VS 56F8

Page 4 of 5

1.65



### Recommended Pb-free re-flow soldering profile:



#### Note:

All the specifications listed in this data sheet are suitable for general electronic equipment, office equipment and communication devices. Kindly consult Sales Representatives for specific reliabilities request, Forward Voltage, Luminous Intensity, Wavelength, Radiant Power or Viewing Angle.

Version:3.0 Spec: VS 56F8 Page 5 of 5